

Agenda

- Web-Based Report Designer
 - Introduction to the user interface
 - $\circ \qquad \text{Self service reporting} \qquad \\$
 - $_{\circ}$ Easy to use yet powerful
- Demos
 - Creating a tabular report
 - Creating a chart
 - Creating a pivot report
 - Using parameters
- Q&A



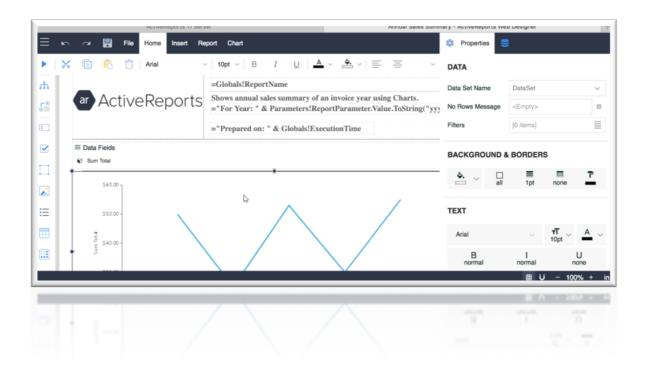


ActiveReports 11 Server Report Designer An Introduction



ActiveReports 11 Server Report Designer

- User Interface
 - Menu Ribbon
 - Toolbox
 - Design Surface
 - Properties Panel
 - Other Panels
 - Report Explorer
 - Group Editor
 - Data Source Explorer



. Or Grape City.

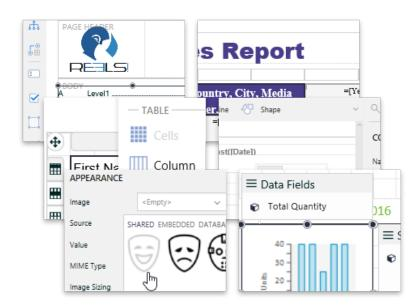
ActiveReports 11 Server – Self Service Reporting

End Users

- $_{\odot}~$ Data governance and prepared datasets
- Visualizations, sorting, filtering and drill down
- WYSIWYG design surface
- Themes and styles

Report Authors

- Advanced property settings
- Pixel perfect accurate formatting
- $_{\odot}~$ Ad-hoc datasets and parameters
- Expressions for conditional formatting and derived data
- $_{\circ}~$ Data aggregations using multiple datasets





ActiveReports 11 Server Report Designer Demos



Demo 1 - Creating a Tabular Report

- List of Customer Orders
 - $\circ \quad \ \ Order \ ID$
 - o Country
 - Movie Title
 - Quantity Sold
 - Sales Price
 - Order Total (Calculated value)



Demo 2 - Creating a Chart-Based Report

- Compare Profit Vs Quantity Sold
 - Comparison based on Store sales
 - Dual Axis Quantity and Profit



Demo 3 - Creating a Report with a Pivot Table

- Average Movie Prices by Media Type
 - Movie Title in rows
 - Media Type in columns
 - Average Price as data values



Demo 4 – Adding Parameters and Using Ad-Hoc Datasets

 Add Prompt to select Country value in Customer Orders report created in Demo 1



Wrap up

- ActiveReports Server Report Designer
 - \circ User Interface
 - $_{\circ}~$ Self Service Reporting
 - End Users
 - Report Authors
- Using the HTML5 Web Designer
 - Tabular Reports
 - $\circ~$ Reports with Charts
 - $\circ~$ Reports with Pivots
 - $_{\circ}~$ Using Parameters and Filters

QuickStart Guide:

http://arhelp.grapecity.com/webhelp/AR11WebDesigner/#QuickGuidetoWebDesignerUserGuide.html





Next Steps


- Submit the **5-question post-session survey**.
- Start a trial of ActiveReports. <u>http://activereports.grapecity.com/downloads</u>
- Contact support, participate in forums, get your questions answered.

http://arhelp.grapecity.com

 Contact sales for more licensing information or to schedule an exclusive demo.

ActiveReports.Sales@grapecity.com

- Register for upcoming webinar topics. <u>http://activereports.grapecity.com/WebCasts/</u>
- Stay in touch!
 - o <u>http://activereports.grapecity.com/Contact-Us/</u>
 - Twitter: @ActiveReports









Bhupesh Malhotra Product Manager <u>BhupeshM@grapecity.com</u> <u>Http://activereports.grapecity.com</u> @activereports

